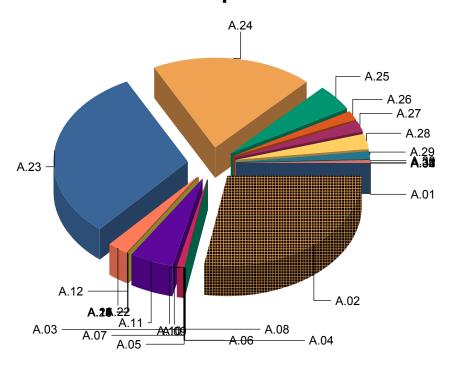
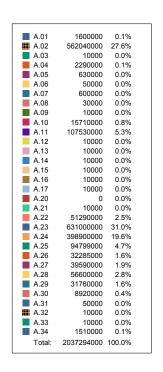




Receipts Estimates





223230000

536830000

27230000

26880000

9.9%

23.8%

1.2%

1.2%

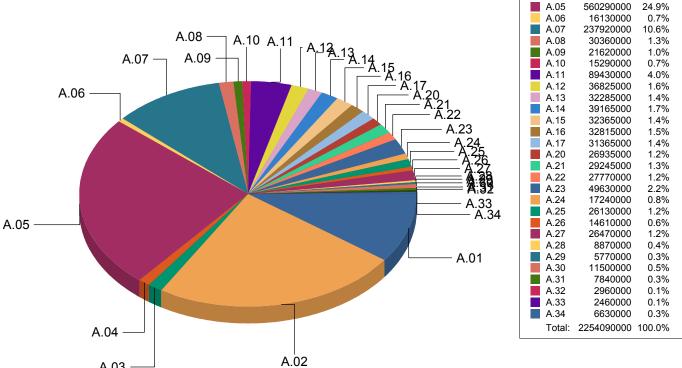
A.01

A.02

A.03

A.04





R/E Summary 5/ Page 1 of 5

A.03



ज्ञानगंगा घरोघरी								
			<u>Budget</u>	Receipts	Revised	<u>Budeget</u>		
	Departm	nent	<u>Estimates</u>	upto Dec	<u>Budget</u>	<u>Provision</u>		
	•		<u>2020-21</u>	2020	Provision	2021-22		
	A.01	ADMINISTRATION DIVISION						
		Receipts	10,090,000	0	1,220,000	1,600,000		
	A.01	Expenditure	216,210,000	93,193,622	147,900,000	223,230,000		
	A.02	EXAMINATION DIVISION						
		Receipts	555,300,000	0	1,140,000	562,040,000		
	A.02	Expenditure	524,350,000	86,656,037	247,700,000	536,830,000		
	A.03	EVALUATION DIVISION						
		Receipts	0	0	0	10,000		
	A.03	Expenditure	25,690,000	9,216,981	16,940,000	27,230,000		
	A.04	FINANCE DIVISION						
		Receipts	2,290,000	2,266,646	2,990,000	2,290,000		
	A.04	Expenditure	22,470,000	10,045,857	21,330,000	26,880,000		
	A.05	UNIVERSITY WORKS DEPARTMENT	Г					
		Receipts	200,000	330,889	620,000	630,000		
	A.05	Expenditure	482,530,000	16,682,742	28,480,000	560,290,000		
	A.06	LIBRARY & RESOURCE CENTRE						
		Receipts	50,000	605	50,000	50,000		
	A.06	Expenditure	15,560,000	6,823,152	12,700,000	16,130,000		
	<u>A.07</u>	PRINT PRODUCTION CENTRE						
		Receipts	120,000	316,174	500,000	600,000		
	A.07	Expenditure	237,870,000	30,070,012	232,790,000	237,920,000		
	A.08	AUDIO VIDEO CENTRE						
		Receipts	30,000	0	30,000	30,000		
	A.08	Expenditure	27,050,000	10,179,831	23,205,000	30,360,000		
	A.09 COMPUTER CENTRE							
		Receipts	0	0	0	10,000		
	A.09	Expenditure	22,060,000	9,537,227	17,050,000	21,620,000		
	<u>A.10</u>	STUDENT WELFARE CELL						
		Receipts	15,710,000	500	510,000	15,710,000		
	A.10	Expenditure	15,250,000	2,709,478	3,950,000	15,290,000		
	<u>A.11</u>	STUDENTS' SERVICES DIVISION						
		Receipts	109,040,000	3,826,275	5,230,000	107,530,000		
	A.11	Expenditure	90,310,000	29,779,853	64,950,000	89,430,000		

R/E Summary 5/ Page 2 of 5



ज्ञानगंगा घरोघरी					
		<u>Budget</u>	Receipts	Revised	<u>Budeget</u>
Depart	tment	<u>Estimates</u>	upto Dec	<u>Budget</u>	Provision
		<u>2020-21</u>	2020	Provision	2021-22
A.12	_ REGIONAL CENTRE, AMRAVATI				
	Receipts	0	0	0	10,000
A.12	Expenditure	50,160,000	5,692,619	10,370,000	36,825,000
A.13	REGIONAL CENTRE, AURANGABAD)			
	Receipts	0	0	0	10,000
A.13	Expenditure	37,880,000	4,207,253	10,600,000	32,285,000
<u>A.14</u>	REGIONAL CENTRE, NASHIK				
	Receipts	0	0	0	10,000
A.14	Expenditure	53,430,000	7,594,605	14,930,000	39,165,000
A.15	REGIONAL CENTRE, NAGPUR				
	Receipts	0	0	0	10,000
A.15	Expenditure	39,675,000	2,855,319	7,955,000	32,365,000
A.16	REGIONAL CENTRE, NANDED				
	Receipts	0	0	0	10,000
A.16	Expenditure	43,260,000	3,339,799	7,090,000	32,815,000
A.17	REGIONAL CENTRE, PUNE				
	Receipts	10,000	0	10,000	10,000
A.17	Expenditure	47,280,000	2,655,487	7,980,000	31,365,000
A.20	REGIONAL CENTRE, MUMBAI				
	Receipts	20,000	0	20,000	0
A.20	Expenditure	29,100,000	2,919,002	8,300,000	26,935,000
A.21	REGIONAL CENTRE, KOLHAPUR				
	Receipts	0	0	0	10,000
A.21	Expenditure	30,695,000	4,651,698	10,310,000	29,245,000
A.22	SCHOOL OF EDUCATION				
	Receipts	51,290,000	45,757,700	52,810,000	51,290,000
A.22	Expenditure	37,530,000	13,426,650	22,580,000	27,770,000
A.23	SCHOOL OF HUM.& SOC.SCIENCES				
	Receipts	191,570,000	543,124,398	572,100,000	631,000,000
A.23	Expenditure	39,750,000	9,634,002	23,220,000	49,630,000
A.24	SCHOOL OF COMMERCE & MANAG		404 400	A1A 1F2 222	
	Receipts	233,295,000	181,499,550	210,150,000	398,900,000
A.24	Expenditure	21,820,000	8,694,603	16,630,000	17,240,000

R/E Summary 5/ Page 3 of 5



ज्ञानगंगा घरोघरी		<u>Budget</u>	Receipts	Revised	Budeget	
Dono	tmont	<u>Estimates</u>	upto Dec	Budget	<u>Provision</u>	
Depar	unent	<u>2020-21</u>	2020	Provision	2021-22	
A.25	SCHOOL OF CONTINUING EDUCATIO	N				
	Receipts	117,490,000	81,287,750	95,240,000	94,799,000	
A.25	Expenditure	26,630,000	9,861,713	20,585,000	26,130,000	
A.26	SCHOOL OF COMPUTER SCIENCE					
	Receipts	57,790,000	19,311,266	30,960,000	32,285,000	
A.26	Expenditure	16,070,000	6,359,472	11,030,000	14,610,000	
A.27	SCHOOL OF SCIENCE & TECHNOLO	OGY				
	Receipts	37,080,000	25,270,200	36,150,000	39,590,000	
A.27	Expenditure	25,960,000	12,599,878	24,440,000	26,470,000	
A.28 SCHOOL OF AGRICULTURE SCIENCE						
	Receipts	58,950,000	0	950,000	56,600,000	
A.28	Expenditure	12,210,000	4,448,806	7,730,000	8,870,000	
A.29	A.29 SCHOOL OF HEALTH SCIENCE					
	Receipts	63,190,000	26,116,200	29,960,000	31,760,000	
A.29	Expenditure	7,900,000	3,202,636	5,340,000	5,770,000	
A.30	_ ACADEMIC SERVICES DIVISION					
	Receipts	8,650,000	1,521,450	2,400,000	8,920,000	
A.30	Expenditure	13,010,000	5,931,886	9,510,000	11,500,000	
A.31	KRISHI VIGYAN KENDRA (YCMOU)					
	Receipts	0	29,131	50,000	50,000	
A.31	Expenditure	6,940,000	5,143,785	6,430,000	7,840,000	
A.32	SPEECIAL INITIATIVE					
	Receipts	0	0	0	10,000	
A.32	Expenditure	2,660,000	204,872	490,000	2,960,000	
A.33	IQAC					
	Receipts	0	0	0	10,000	
A.33	Expenditure	2,570,000	9,200	30,000	2,460,000	
A.34	A.34 CENTRE FOR DISABILITY STUDIES					
	Receipts	1,500,000	0	100,000	1,510,000	
A.34	Expenditure	0	0	0	6,630,000	

R/E Summary 5/ Page 4 of 5



		418,328,077	=	2,254,090,000
Expenditure Grand Total:	2,223,880,000	:	1,042,545,000	
	=	930,658,734	_	2,037,294,000
Receipts Grand Total:	1,513,665,000		1,043,190,000	
Department	<u>Budget</u> <u>Estimates</u> 2020-21	Receipts upto Dec 2020	Budget Provision	Budeget Provision 2021-22
	Dividend		Revised	Dudonst

R/E Summary 5/ Page 5 of 5